

The Catalonia Institute of Construction Technology

Wellington 19 ES-08018 Barcelona Tel. +34 93 309 34 04 qualprod@itec.cat itec.cat





# European Technical Assessment

### ETA 18/0657 of 02.05.2022



### General part

| <b>Technical Assessment Body issuing the ETA: ITeC</b><br>ITeC has been designated according to Article 29 of Regulation (EU) No 305/2011 and is member |   |  |  |
|---|---|--|--|
| of EOTA (European Organisation for Technical Assessment).   |   |  |  |
| Trade name of the construction product  | 1129, 1130s, 1030inox, 1131s, 1230s, 1430, 1430 Max and<br>1431                               |  |  |
| Product family to which the<br>construction product belongs   | Multi-axis concealed hinge assemblies.  |  |  |
| Manufacturer  | CEAM AMADEO SPA<br>Via Dante Alighieri 5<br>PO box n 39<br>IT-22072 Cermenate<br>(Como) Italy |  |  |
| Manufacturing plant(s)  | Via Dante Alighieri 5<br>PO box n 39<br>IT-22072 Cermenate<br>(Como) Italy                    |  |  |
| This European Technical<br>Assessment contains  | 23 pages including 3 annexes which form an integral part of this assessment.                  |  |  |
| This European Technical<br>Assessment is issued in<br>accordance with Regulation<br>(EU) 305/2011, on the basis of                                      | European Assessment Document EAD 020001-01-0405.  |  |  |
| This version replaces   | ETA 18/0657, issued on 19.09.2018.  |  |  |



### **General comments**

Translations of this European Technical Assessment in other languages shall fully correspond to the original issued document.

Communication of this European Technical Assessment, including transmission by electronic means, shall be in full (excepted the confidential annex(es)).

### Specific parts of the European Technical Assessment

### **1** Technical description of the product

1129, 1130s, 1030inox, 1131s, 1230s, 1430, 1430 Max and 1431 are multi-axis concealed hinge assemblies. The products consist of three parts: a door frame mounting body, a door mounting body and a connecting device linking the mounting bodies together in such a way as to allow the door to swing freely and to maintain the rotation axis of the leaf perpendicular to a horizontal plane during the full operational cycle. The connecting device provides a variable geometry within the multi-axis concealed hinge assemblies.

The different components of 1129, 1130s, 1131s, 1230s, 1430, 1430 Max and 1431 are mainly made of galvanised steel and zamac. 1030inox is made of stainless steel.

The products have been assessed with different coatings as follows:

- 1129: 1129 NIK, 1129 OTT, 1129 ARG.
- 1130s: 1130s BIA, 1130s NIK, 1130s BRS, 1130s NNE, 1130s OTT, 1130s ARG.
- 1131s: 1131s NIK, 1131s BRS, 1131s NNE, 1131s OTT, 1131s ARG.
- 1230s: 1230s BIA, 1230s NIK, 1230s NNE, 1230s OTT, 1230s ARG.
- 1430: 1430 ARG, 1430 VNO, 1430 BIA, 1430 OTT, 1430 BRS, 1430 COP, 1430 VCH.
- 1430 Max: 1430 Max ARG, 1430 Max VNO, 1430 Max BIA, 1430 Max OTT, 1430 Max BRS, 1430 Max COP, 1430 Max VCH.
- 1431: 1431 ARG, 1431 VNO, 1431 BIA, 1431 OTT, 1431 BRS, 1431 COP, 1431 VCH.

The multi-axis concealed hinge assemblies are described in Annex 1.

### 2 Specification of the intended use(s) in accordance with the applicable EAD

The invisible (concealed) hinges are intended for use on doors made of timber, metal or synthetic materials, allowing single and double swing door leaves to be mounted flush to its frame, forming a flush panel surface when the door is closed, and allowing the door to open to 180°.

The category of use of the hinges and the maximum door mass (each leaf, mass per 2 hinges) are given in the next table in accordance with EAD 020001-01-0405 and EN 1935<sup>1</sup>.

|           |       | ory of use | Doo   | r mass    |
|-----------|-------|------------|-------|-----------|
| Product - | Grade | Duty       | Grade | Mass (kg) |
| 1129      | 2     | Medium     | 1     | 20        |
| 1130s     | 2     | Medium     | 2     | 40        |
| 1030inox  | 2     | Medium     | 2     | 40        |
| 1131s     | 3     | Heavy      | 4     | 80        |
| 1230s     | 2     | Medium     | 2     | 40        |
| 1430      | 2     | Medium     | 2     | 40        |
| 1430 Max  | 2     | Medium     | 2     | 40        |
| 1431      | 4     | Severe     | 6     | 120       |

Table 1: Intended of use of the hinges.

1131s, 1430 and 1431 are intended for use in fire resisting and/or smoke control doors and/or doors on escape routes (see tables 5, 7 and 9, and Annex 2).

The provisions made in this ETA are based on a working life of the products of at least 10 years, provided that the conditions laid down in the manufacturer's instructions for the installation, use and maintenance are met. These provisions are based upon the current state of the art and the available knowledge and experience.

The indications given as to the working life cannot be interpreted as a guarantee given by the producer or Assessment Body, but are to be regarded only as a means for choosing the appropriate product(s) in relation to the expected economically reasonable working life of the works.

<sup>&</sup>lt;sup>1</sup> EN 1935. Building hardware. Single axis hinges. Requirements and test methods.



# 3 Performance of the product and reference to the methods used for its assessment

### 3.1 Performance of the product

The assessment of 1129, 1130s, 1030inox, 1131s, 1230s, 1430, 1430 Max and 1431 has been performed in accordance with EAD 020001-01-0405 *Multi-axis concealed hinge assemblies (March 2017)*.

Performance of the products is given in the next tables. Information is also shown in Annex 3 following the classification system established in EN 1935.

| Product: 1129                            | Intended use: Multi-axis concealed hinge assembly |                      |   |
|--|---|----------------------|---|
| Basic requirement                        | Essential characteristic                          |                      | Performance                             |
| BWR 2                                    | Reaction to                                       | ïre                  | NPA <sup>2</sup> (see 3.2.1)            |
| Safety in case of fire                   | Resistance t                                      | o fire               | NPA – Grade 0                           |
|  | Permanent f                                       | unction (durability) | 200.000 cycles – Grade 7                |
|  | Friction torque                                   |                      | ≤ 2 N·m                                 |
|  | Load deformation                                  |                      | 40 kg<br>Test door mass grade 1 (20 kg) |
| BWR 4<br>Safety and accessibility in use | Overload  |                      | 60 kg<br>Test door mass grade 1 (20 kg) |
|  | Safety  |                      | Grade 1                                 |
|  |   | 1129 NIK             | Not defined – Grade 0                   |
|  | Corrosion   | 1129 OTT             | Not defined – Grade 0                   |
|  |   | 1129 ARG             | High resistance – Grade 3               |
| Hinge grade                              |   |                      | Grade 4                                 |

Table 2: Performance of 1129.

<sup>&</sup>lt;sup>2</sup> NPA: No Performance Assessed.

### Table 3: Performance of 1130s.

| Product: 1130s                  | Intended use: Multi-axis concealed hinge assembly |                      |  |  |
|---------------------------------|---|----------------------|--|--|
| Basic requirement               | Essential ch                                      | aracteristic         | Performance                              |  |
| BWR 2                           | Reaction to f                                     | ire                  | NPA (see 3.2.1)                          |  |
| Safety in case of fire          | Resistance to                                     | o fire               | NPA – Grade 0                            |  |
|                                 | Permanent fu                                      | unction (durability) | 200.000 cycles – Grade 7                 |  |
|                                 | Friction torqu                                    | ie                   | ≤ 2 N·m                                  |  |
| BWR 4                           | Load deformation                                  |                      | 80 kg<br>Test door mass grade 2 (40 kg)  |  |
|                                 | Overload  |                      | 120 kg<br>Test door mass grade 2 (40 kg) |  |
|                                 | Safety  |                      | Grade 1                                  |  |
| Safety and accessibility in use |   | 1130s BIA            | Mild resistance – Grade 1                |  |
|                                 |   | 1130s NIK            | Not defined – Grade 0                    |  |
|                                 |   | 1130s BRS            | Not defined – Grade 0                    |  |
|                                 | Corrosion   | 1130s NNE            | Not defined – Grade 0                    |  |
|                                 |   | 1130s OTT            | Not defined – Grade 0                    |  |
|                                 |   | 1130s ARG            | High resistance – Grade 3                |  |
| Hinge grade                     |   |                      | Grade 7                                  |  |

### Table 4: Performance of 1030inox.

| Product: 1030inox                        | Intended use: Multi-axis concealed hinge assembly |  |  |
|--|---|--|--|
| Basic requirement                        | Essential characteristic Performance              |  |  |
| BWR 2                                    | Reaction to fire                                  | NPA (see 3.2.1)                          |  |
| Safety in case of fire                   | Resistance to fire                                | NPA – Grade 0                            |  |
| BWR 4<br>Safety and accessibility in use | Permanent function (durability)                   | 200.000 cycles – Grade 7                 |  |
|  | Friction torque                                   | ≤ 2 N·m                                  |  |
|  | Load deformation                                  | 80 kg<br>Test door mass grade 2 (40 kg)  |  |
|  | Overload  | 120 kg<br>Test door mass grade 2 (40 kg) |  |
|  | Safety  | Grade 1                                  |  |
|  | Corrosion   | Very high resistance – Grade 4           |  |
| Hinge grade                              |   | Grade 7                                  |  |

| Product: 1131s                           | Intended use: Multi-axis concealed hinge assembly |                       |  |  |
|--|---|-----------------------|--|--|
| Basic requirement                        | Essential c                                       | haracteristic         | Performance                              |  |
| BWR 2                                    | Reaction to                                       | fire                  | NPA (see 3.2.1)                          |  |
| Safety in case of fire                   | Resistance  | to fire               | Grade 1 (see Annex 2)                    |  |
|  | Permanent   | function (durability) | 200.000 cycles – Grade 7                 |  |
|  | Friction torq                                     | ue                    | ≤ 3 N·m                                  |  |
|  | Load deformation                                  |                       | 160 kg<br>Test door mass grade 4 (80 kg) |  |
|  | Overload  |                       | 240 kg<br>Test door mass grade 4 (80 kg) |  |
| BWR 4<br>Safety and accessibility in use | Safety  |                       | Grade 1                                  |  |
| Salety and accessionity in use           |   | 1131s NIK             | Not defined – Grade 0                    |  |
|  |   | 1131s BRS             | Not defined – Grade 0                    |  |
|  | Corrosion   | 1131s NNE             | Not defined – Grade 0                    |  |
|  |   | 1131s OTT             | Not defined – Grade 0                    |  |
|  |   | 1131s ARG             | High resistance – Grade 3                |  |
| Hinge grade                              |   |                       | Grade 11                                 |  |

### Table 5: Performance of 1131s.

### Table 6: Performance of 1230s.

| Product: 1230s                           | Intended use: Multi-axis concealed hinge assembly |                       |  |  |
|--|---|-----------------------|--|--|
| Basic requirement                        | Essential characteristic                          |                       | Performance                              |  |
| BWR 2                                    | Reaction to                                       | fire                  | NPA (see 3.2.1)                          |  |
| Safety in case of fire                   | Resistance  | to fire               | NPA – Grade 0                            |  |
|  | Permanent f                                       | function (durability) | 200.000 cycles – Grade 7                 |  |
|  | Friction torq                                     | ue                    | ≤2 N·m                                   |  |
| BWR 4<br>Safety and accessibility in use | Load deformation                                  |                       | 80 kg<br>Test door mass grade 2 (40 kg)  |  |
|  | Overload  |                       | 120 kg<br>Test door mass grade 2 (40 kg) |  |
|  | Safety  |                       | Grade 1                                  |  |
|  |   | 1230s BIA             | Mild resistance – Grade 1                |  |
|  |   | 1230s NIK             | Not defined – Grade 0                    |  |
|  | Corrosion   | 1230s NNE             | Not defined – Grade 0                    |  |
|  |   | 1230s OTT             | Not defined – Grade 0                    |  |
|  |   | 1230s ARG             | High resistance – Grade 3                |  |
| Hinge grade                              |   |                       | Grade 7                                  |  |

| <b>Product:</b> 1430                     | Intended use: Multi-axis concealed hinge assembly |  |  |
|--|---|--|--|
| Basic requirement                        | Essential characteristic                          | Performance                              |  |
| BWR 2                                    | Reaction to fire                                  | NPA (see 3.2.1)                          |  |
| Safety in case of fire                   | Resistance to fire                                | Grade 1 (see Annex 2)                    |  |
| BWR 4<br>Safety and accessibility in use | Permanent function (durability)                   | 200.000 cycles – Grade 7                 |  |
|  | Friction torque                                   | ≤ 2 N·m                                  |  |
|  | Load deformation                                  | 80 kg<br>Test door mass grade 2 (40 kg)  |  |
|  | Overload  | 120 kg<br>Test door mass grade 2 (40 kg) |  |
|  | Safety  | Grade 1                                  |  |
|  | Corrosion   | Not defined – Grade 0                    |  |
| Hinge grade                              |   | Grade 7                                  |  |

### Table 7: Performance of 1430.

Table 8: Performance of 1430 Max.

| Product: 1430 Max                        | Intended use: Multi-axis concealed hinge assembly |  |  |
|--|---|--|--|
| Basic requirement                        | Essential characteristic                          | Performance                              |  |
| BWR 2                                    | Reaction to fire                                  | NPA (see 3.2.1)                          |  |
| Safety in case of fire                   | Resistance to fire                                | NPA – Grade 0                            |  |
| BWR 4<br>Safety and accessibility in use | Permanent function (durability)                   | 200.000 cycles – Grade 7                 |  |
|  | Friction torque                                   | ≤ 2 N·m                                  |  |
|  | Load deformation                                  | 80 kg<br>Test door mass grade 2 (40 kg)  |  |
|  | Overload  | 120 kg<br>Test door mass grade 2 (40 kg) |  |
|  | Safety  | Grade 1                                  |  |
|  | Corrosion   | Not defined – Grade 0                    |  |
| Hinge grade                              |   | Grade 7                                  |  |

| Product: 1431                            | Intended use: Multi-axis concealed hinge assembl |   |  |
|--|--|---|--|
| Basic requirement                        | Essential characteristic                         | Performance                               |  |
| BWR 2                                    | Reaction to fire                                 | NPA (see 3.2.1)                           |  |
| Safety in case of fire                   | Resistance to fire                               | Grade 1 (see Annex 2)                     |  |
| BWR 4<br>Safety and accessibility in use | Permanent function (durability)                  | 200.000 cycles – Grade 7                  |  |
|  | Friction torque                                  | ≤ 4 N·m                                   |  |
|  | Load deformation                                 | 240 kg<br>Test door mass grade 6 (120 kg) |  |
|  | Overload   | 360 kg<br>Test door mass grade 6 (120 kg) |  |
|  | Safety   | Grade 1                                   |  |
|  | Corrosion  | Not defined – Grade 0                     |  |
| Hinge grade                              |  | Grade 13                                  |  |

#### Table 9: Performance of 1431.

### 3.2 Methods used for the assessment

### 3.2.1 Reaction to fire

Performance not assessed.

Characteristic not relevant for the hinges according to the existing harmonised technical specifications for doors.

### 3.2.2 Fire resistance

Fire resistance performance of 1131s, 1430 and 1431, assembled in a fire resistant door, has been tested according to EN 1634-1<sup>3</sup> and classified to EN 13501-2<sup>4</sup>.

Relevant information is given in Annex 2.

### 3.2.3 Permanent function (durability)

Permanent function (durability) has been tested in accordance with EN 1935 and section 2.2.3 of EAD 020001-01-0405.

<sup>&</sup>lt;sup>3</sup> EN 1634-1. Fire resistance and smoke control tests for door and shutter assemblies, openable windows and elements of building hardware. Part 1: Fire resistance test for door and shutter assemblies and openable windows.

<sup>&</sup>lt;sup>4</sup> EN 13501-2. Fire classification of construction products and building elements. Part 2: Classification using data from fire resistance tests, excluding ventilation services implemented.



### 3.2.4 Friction torque

Friction torque has been tested according to EN 1935 and assessed to EAD 020001-01-0405.

### 3.2.5 Load deformation

Load deformation has been tested according to EN 1935 and assessed to EAD 020001-01-0405.

### 3.2.6 Overload

Overload has been tested according to EN 1935 and assessed to EAD 020001-01-0405.

### 3.2.7 Safety

Safety has been classified according to clause 4.6 of EN 1935.

### 3.2.8 Corrosion resistance

The hinges have been tested according to EN 1670<sup>5</sup> and section 2.2.5 of EAD 020001-01-0405.

<sup>&</sup>lt;sup>5</sup> EN 1670. Building hardware. Corrosion resistance. Requirements and test methods.



## 4 Assessment and verification of constancy of performance (AVCP) system applied, with reference to its legal base

According to the Decision 1999/93/EC of the European Commission, the system of AVCP (see EC Delegated Regulation (EU) No 568/2014 amending Annex V to Regulation (EU) 305/2011) given in the following table applies.

Table 7: AVCP System.

| Product(s)                                   | Intended use(s)                                     | Level(s) or class(es) | System(s) |
|--|---|-----------------------|-----------|
| Building hardware related to doors and gates | Fire/smoke compartimentation<br>and on escape route | Any                   | 1         |

# 5 Technical details necessary for the implementation of the AVCP system, as foreseen in the applicable EAD

All the necessary technical details for the implementation of the AVCP system are laid down in the Control Plan deposited with the ITeC and agreed in accordance with EAD 020001-01-0405, section 3.

The Control Plan is a confidential part of the ETA and only handed over to the notified product certification body involved in the assessment and verification of constancy of performance.

The factory production control operated by the manufacturer shall be in accordance with the above mentioned Control Plan.

Issued in Barcelona on 02 May 2022

by the Catalonia Institute of Construction Technology.

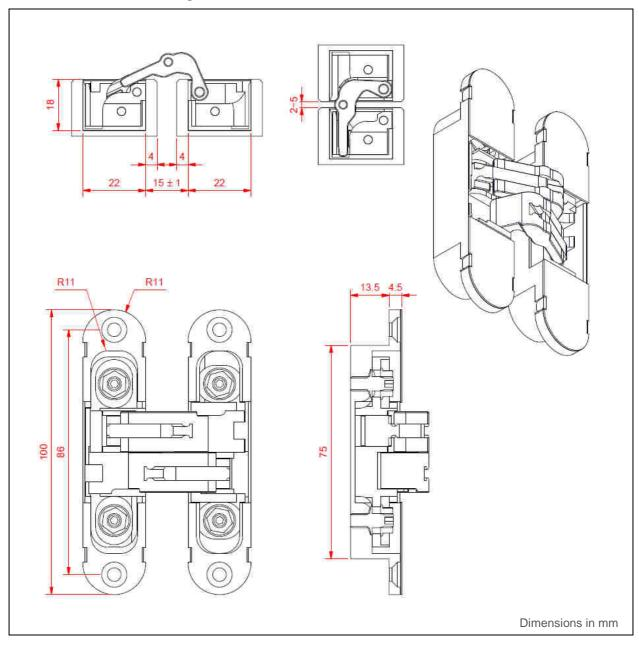


Ferran Bermejo Nualart Technical Director, ITeC



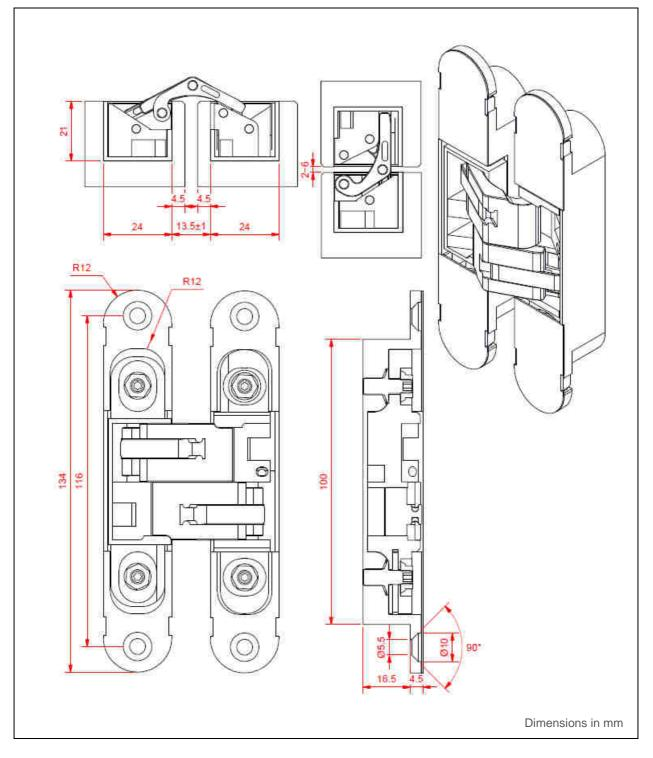
### ANNEX 1. Technical description of the hinges

A.1.1. 1129 overall drawing



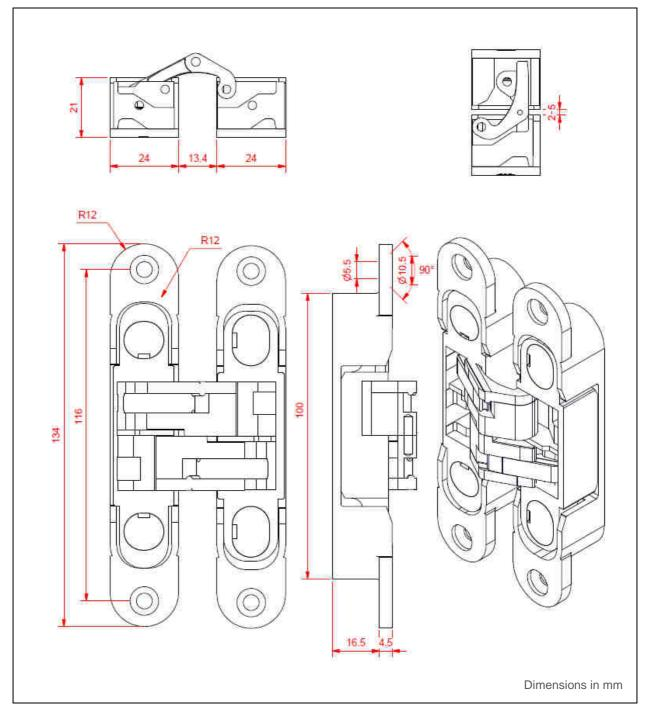


### A.1.2. 1130s overall drawing



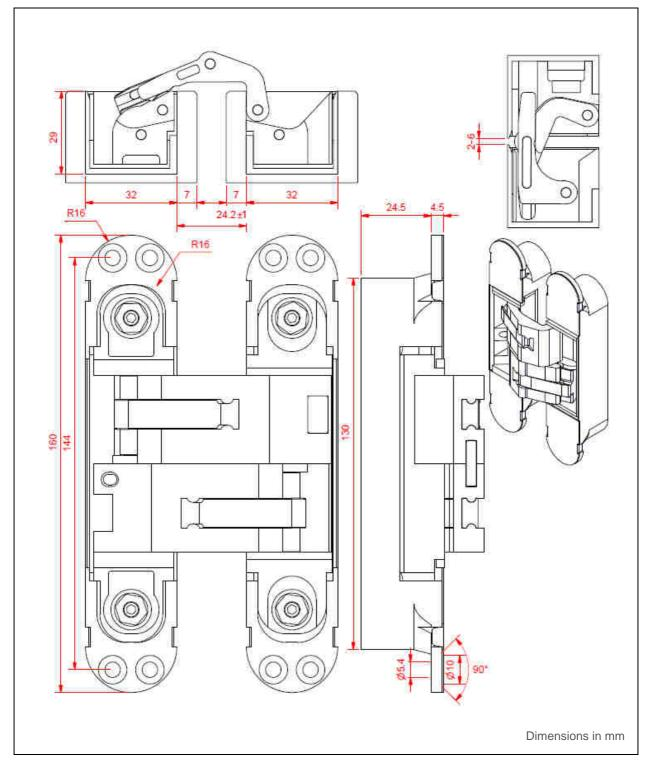


### A.1.3. 1030inox overall drawing



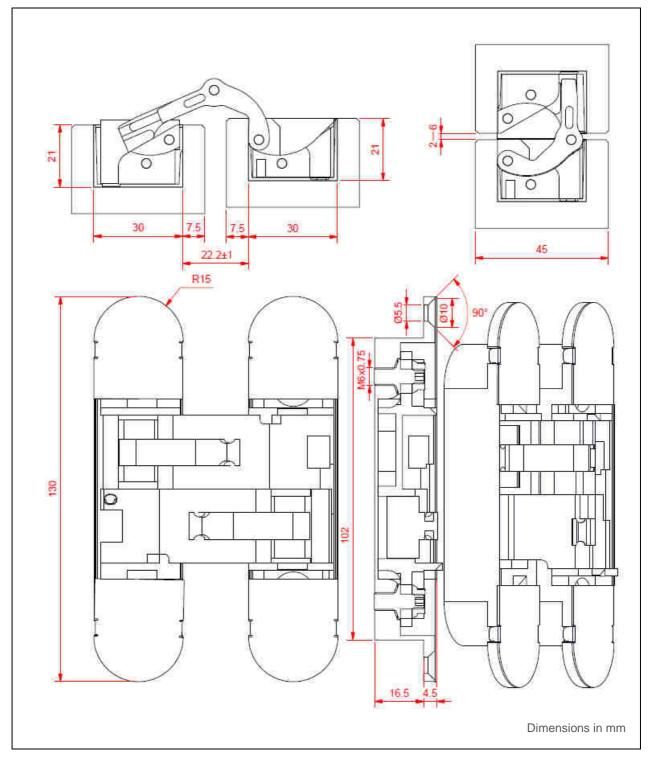


### A.1.4. 1131s overall drawing



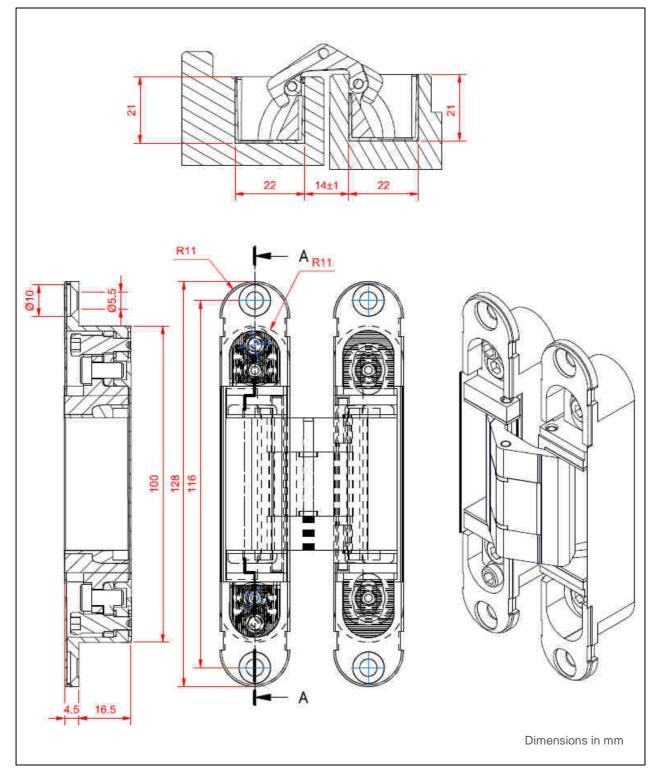


### A.1.5. 1230s overall drawing



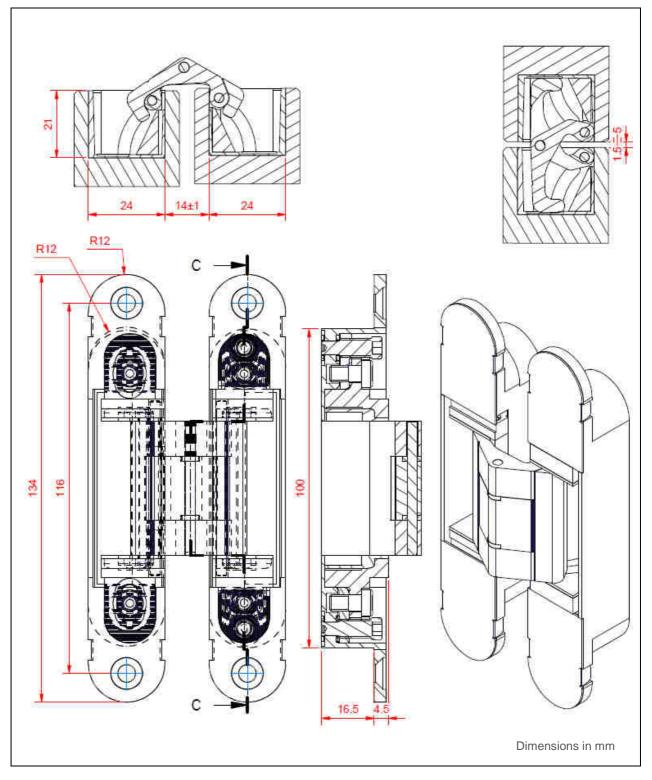


### A.1.6. 1430 overall drawing



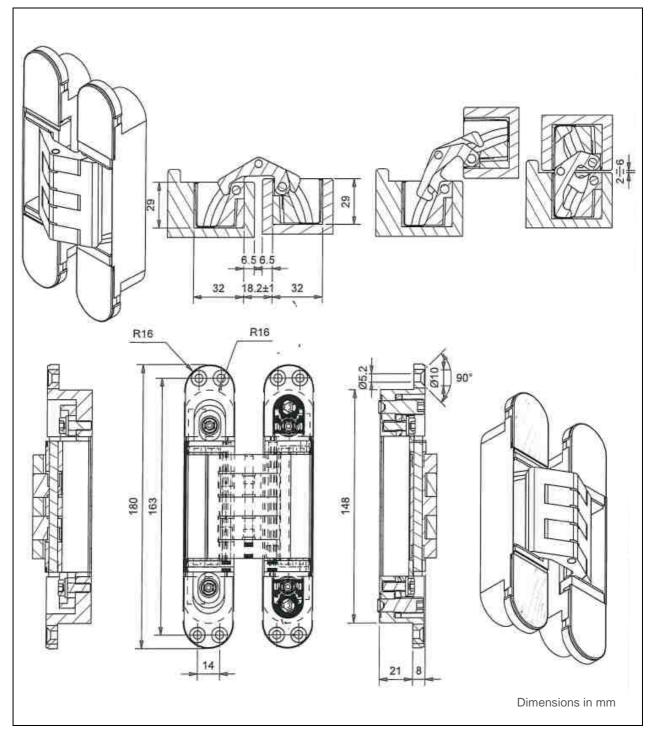


### A.1.7. 1430 Max overall drawing





### A.1.8. 1431 overall drawing





### ANNEX 2. Resistance to fire performance

### A.2.1. General

Resistance to fire performance of 1131s, 1430 and 1431 has been assessed in accordance with EAD 020001-01-0405 and the product is classified as grade 1 in accordance with EN 1935.

1131s , 1430 and 1431 have been tested according to EN 1634-1 as a part of the fire resisting doors specified in this annex. For further details on the assembly tested, the performance and the results field of application, see relevant test and classification reports.

### A.2.2. Resistance to fire performance of 1131s

| Classification               | El <sub>1</sub> 45<br>El <sub>2</sub> 45 (Door opening inwards the furnace) |  |  |
|------------------------------|---|--|--|
| Test & classification report | Applus 16/12320-934 Part 1 & 2  |  |  |
| Door reference               | PC-EI-BO-55 mm 1 HOJA   |  |  |
| Door manufacturer            | MARCOS MARTÍNEZ MINGUELA SA   |  |  |
|                              | Hinged timber single leaf door  |  |  |
| Door general description     | Overall dimensions (height x width x thickness): 2210 mm x 1125 mm x 55 mm  |  |  |
| (as tested)                  | Overall weight (leaf): 85,6 kg  |  |  |
|                              | 3 x 1131s (centres at 305 mm, 1135 mm and 1965 mm from the bottom)          |  |  |

Table A2.1: 1131s assembled in door "PC-EI-BO-55 mm 1 HOJA".

#### Table A2.2: 1131s assembled in door "PC-EI-BO-55 mm 1 HOJA".

| Classification               | EI <sub>1</sub> 30<br>EI <sub>2</sub> 30 (Door opening outwards the furnace) |
|------------------------------|--|
| Test & classification report | Applus 16/12622-1275 Part 1 & 2  |
| Door reference               | PC-EI-BO-55 mm 1 HOJA  |
| Door manufacturer            | MARCOS MARTÍNEZ MINGUELA SA  |
|                              | Hinged timber single leaf door   |
| Door general description     | Overall dimensions (height x width x thickness): 2190 mm x 1085 mm x 55 mm   |
| (as tested)                  | Overall weight (leaf): 80 kg   |
|                              | 3 x 1131s (centres at 135 mm, 965 mm and 1795 mm from the bottom)            |

| El <sub>1</sub> 120<br>El <sub>2</sub> 120 (Door opening inwards the furnace)       |
|---|
| Applus 17/14097-794 Part 1 & 2  |
| X397  |
| CEAM AMADEO SPA   |
| Hinged timber single leaf door  |
| Overall dimensions (height x width x thickness): 2530 mm x 1130 mm x 120 mm         |
| Overall weight (leaf): 207 kg   |
| 5 x 1131s (centres at 290 mm, 990 mm, 1860 mm, 2075 mm and 2325 mm from the bottom) |
|   |

#### Table A2.3: 1131s assembled in door "X397".

### A.2.3. Resistance to fire performance of 1430

### Table A2.4: 1430 assembled in door "PUERTA CORTAFUEGOS FILOMURO DE 45 mm CON MARCO DE ALUMINIO MODELO 1".

| Classification                          | EI <sub>1</sub> 30<br>EI <sub>2</sub> 30 (Door opening inwards the furnace)  |
|---|--|
| Test & classification report            | Applus 21/25381-1183 & 21/25381-1183-1   |
| Door reference                          | PUERTA CORTAFUEGOS FILOMURO DE 45 mm CON MARCO DE<br>ALUMINIO MODELO 1   |
| Door manufacturer                       | MARCOS MARTÍNEZ MINGUELA SA  |
| Door general description<br>(as tested) | <ul> <li>Hinged timber single leaf door with aluminium frame</li> <li>Overall dimensions (height x width x thickness): 2150 mm x 925 mm x 45 mm</li> <li>Overall weight (leaf): 51 kg</li> <li>4 x 1430 (centres at 197 mm, 928,5 mm and 1660 mm from the bottom, and centre of the upper hinge at 200 mm from the top)</li> </ul> |

### Table A2.5: 1430 assembled in door "PUERTA CORTAFUEGOS FILOMURO DE 45 mm CON MARCO DE ALUMINIO MODELO 1".

| Classification                          | EI <sub>1</sub> 30<br>EI <sub>2</sub> 30 (Door opening outwards the furnace)   |
|---|--|
| Test & classification report            | Applus 21/25381-1183 & 21/25381-1183-2   |
| Door reference                          | PUERTA CORTAFUEGOS FILOMURO DE 45 mm CON MARCO DE<br>ALUMINIO MODELO 1   |
| Door manufacturer                       | MARCOS MARTÍNEZ MINGUELA SA  |
| Door general description<br>(as tested) | <ul> <li>Hinged timber single leaf door with aluminium frame</li> <li>Overall dimensions (height x width x thickness): 2150 mm x 925 mm x 45 mm</li> <li>Overall weight (leaf): 51 kg</li> <li>4 x 1430 (centres at 197 mm, 928,5 mm and 1660 mm from the bottom, and centre of the upper hinge at 200 mm from the top)</li> </ul> |

### A.2.4. Resistance to fire performance of 1431

Table A2.6: 1431 assembled in door "PCM 65 mm\_03".

| Classification                          | El <sub>2</sub> 60 (Door opening inwards the furnace)   |
|---|---|
| Test & classification report            | Applus 22/32301493  |
| Door reference                          | PCM 65 mm_03  |
| Door manufacturer                       | Puertas Cortafuego de Madera  |
| Door general description<br>(as tested) | Hinged timber single leaf door with timber frame<br>Overall dimensions (height x width x thickness): 2380 mm x 1210 mm x 65 mm<br>Overall weight (leaf): 123 kg<br>4 x 1431 (centres at 131 mm, 698 mm, 1455 mm y 2084 mm from the top) |



### ANNEX 3. Performance shown following EN 1935 classification system

Performance of the products, given in section 3.1, is also shown in the next tables according to the classification system established in EN 1935.

| 1129 NIK | 2 | 7 | 1 | 0 | 1 | 0 | 0 | 4 |
|----------|---|---|---|---|---|---|---|---|
| 1129 OTT | 2 | 7 | 1 | 0 | 1 | 0 | 0 | 4 |
| 1129 ARG | 2 | 7 | 1 | 0 | 1 | 3 | 0 | 4 |

 Table A3.1: Performance of 1129 following EN 1935 classification system.

| Table AO O Destances of    | 4400s fallsuda s EN |                               |
|----------------------------|---------------------|-------------------------------|
| Table A3.2: Performance of | 1130s tollowing EN  | 1 1935 classification system. |

| 1130s BIA | 2 | 7 | 2 | 0 | 1 | 1 | 0 | 7 |
|-----------|---|---|---|---|---|---|---|---|
| 1130s NIK | 2 | 7 | 2 | 0 | 1 | 0 | 0 | 7 |
| 1130s BRS | 2 | 7 | 2 | 0 | 1 | 0 | 0 | 7 |
| 1130s NNE | 2 | 7 | 2 | 0 | 1 | 0 | 0 | 7 |
| 1130s OTT | 2 | 7 | 2 | 0 | 1 | 0 | 0 | 7 |
| 1130s ARG | 2 | 7 | 2 | 0 | 1 | 3 | 0 | 7 |

Table A3.3: Performance of 1030inox following EN 1935 classification system.

| 1030inox | 2 | 7 | 2 | 0 | 1 | 4 | 0 | 7 |
|----------|---|---|---|---|---|---|---|---|

| 1131s NIK | 3 | 7 | 4 | 1 | 1 | 0 | 0 | 11 |
|-----------|---|---|---|---|---|---|---|----|
| 1131s BRS | 3 | 7 | 4 | 1 | 1 | 0 | 0 | 11 |
| 1131s NNE | 3 | 7 | 4 | 1 | 1 | 0 | 0 | 11 |
| 1131s OTT | 3 | 7 | 4 | 1 | 1 | 0 | 0 | 11 |
| 1131s ARG | 3 | 7 | 4 | 1 | 1 | 3 | 0 | 11 |

| Table A3.5: Performance of 1230s following EN 1935 classification system. |
|---|
|---|

| 1230s BIA | 2 | 7 | 2 | 0 | 1 | 1 | 0 | 7 |
|-----------|---|---|---|---|---|---|---|---|
| 1230s NIK | 2 | 7 | 2 | 0 | 1 | 0 | 0 | 7 |
| 1230s NNE | 2 | 7 | 2 | 0 | 1 | 0 | 0 | 7 |
| 1230s OTT | 2 | 7 | 2 | 0 | 1 | 0 | 0 | 7 |
| 1230s ARG | 2 | 7 | 2 | 0 | 1 | 3 | 0 | 7 |

### Table A3.6: Performance of 1430 following EN 1935 classification system.

|  | 1430 | 2 | 7 | 2 | 1 | 1 | 0 | 0 | 7 |
|--|------|---|---|---|---|---|---|---|---|
|--|------|---|---|---|---|---|---|---|---|

### Table A3.7: Performance of 1430 Max following EN 1935 classification system.

| 1430 Max | 2 | 7 | 2 | 0 | 1 | 0 | 0 | 7 |
|----------|---|---|---|---|---|---|---|---|

### Table A3.8: Performance of 1431 following EN 1935 classification system.

| 1431 4 7 6 1 | 1 0 | 0 | 13 |
|--------------|-----|---|----|
|--------------|-----|---|----|